

## HRE-0300-4 HEAT REACTIVATED DESICCANT AIR DRYER GENERAL ARRANGEMENT

FRACTIONS =± 1/4 "

**TOLERANCES UNLESS** 

OTHERWISE SPECIFIED:

ANGLES  $=\pm$  3° INCHES = $\pm$  1/2 " REV. ECO.

1093

FINISH = 250

THE SPECIFICATIONS AND DRAWINGS DISCLOSED HEREIN ARE THE SOLE PROPERTY OF ALTEC AIR, AND SHALL NOT BE COPIED OR USED AS THE BASIS FOR SALE OR MANUFACTURE WITHOUT EXPRESS WRITTEN PERMISSION.

**REVISION LOG DESCRIPTION** DATE APPROVED INCREASED CENTER TO CENTER LENGTH 2/8/2021 WS

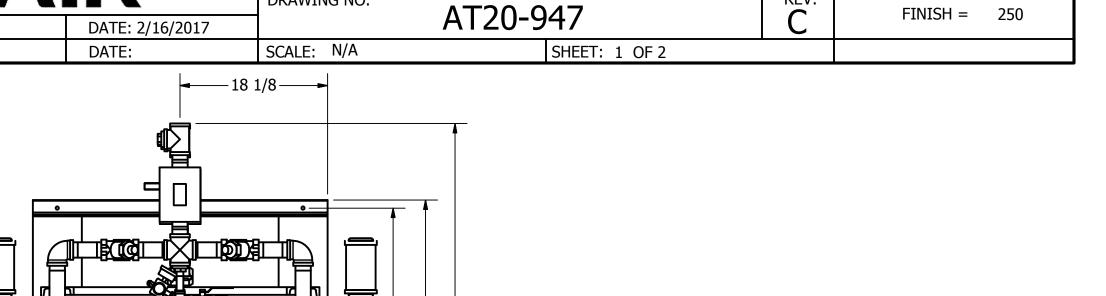
DRAWN: WS DATE: 2/16/2017 CHECKED: DATE:

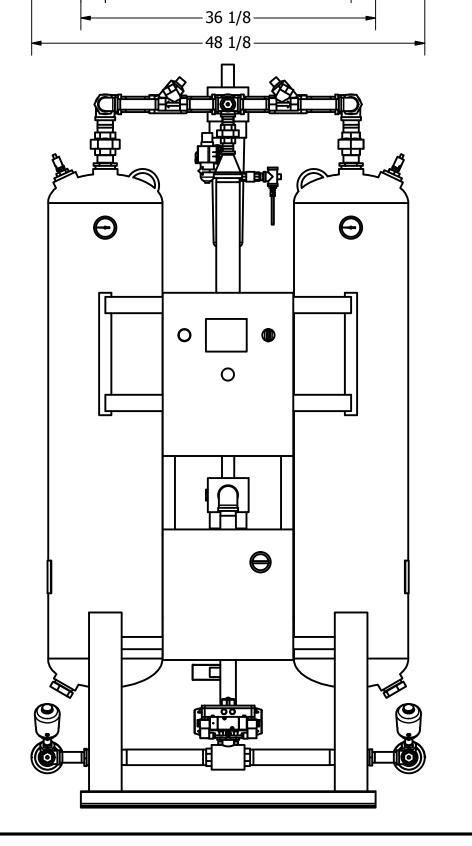
> Ø3/8 TYP.

47 3/8

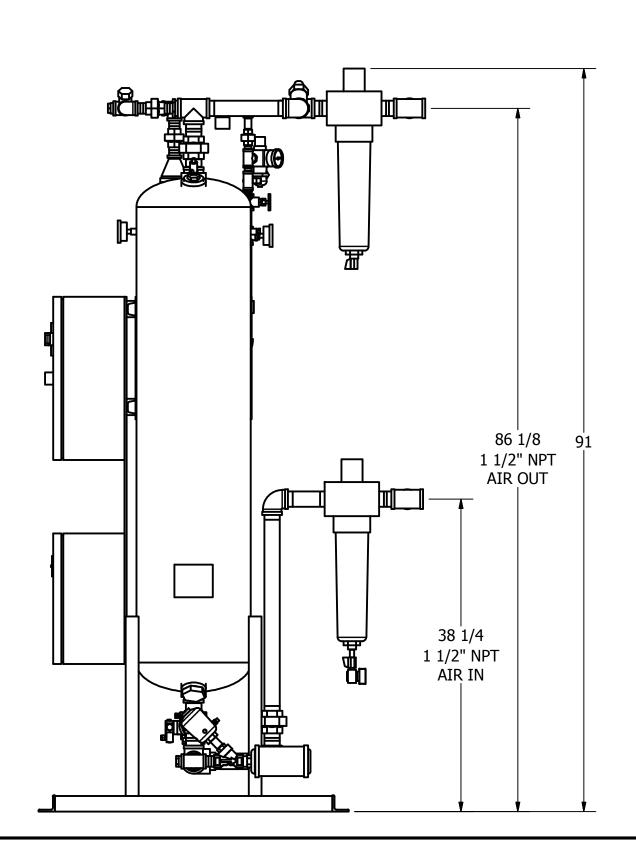
36 38

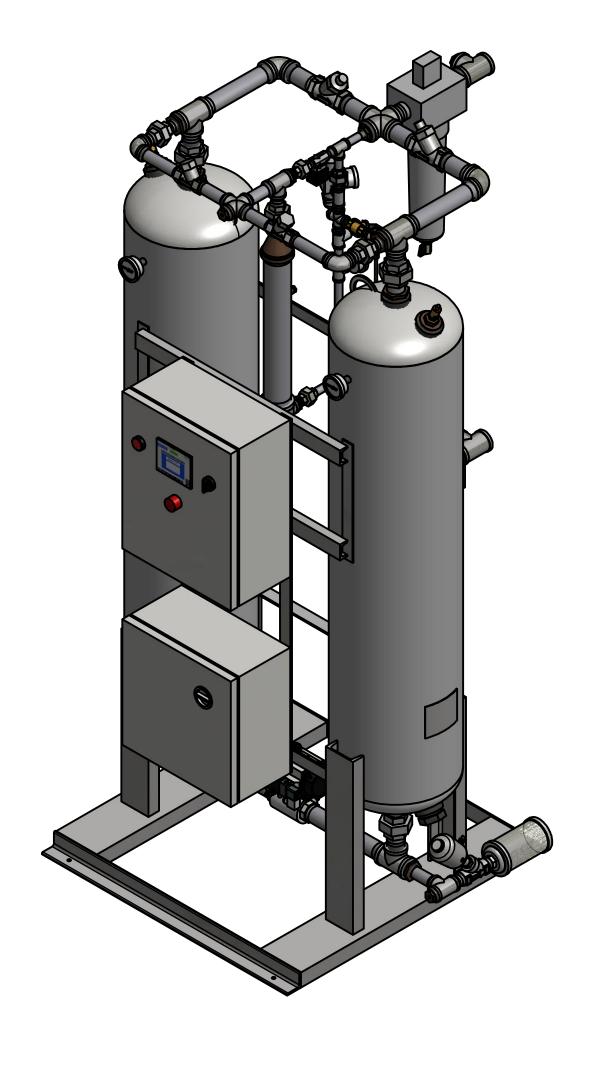
DRAWING NO.





-30 1/8-





**PRELIMINARY** 



## HRE-0300-4 HEAT REACTIVATED DESICCANT AIR DRYER GENERAL ARRANGEMENT

DRAWING NO. AT20-947

REV.

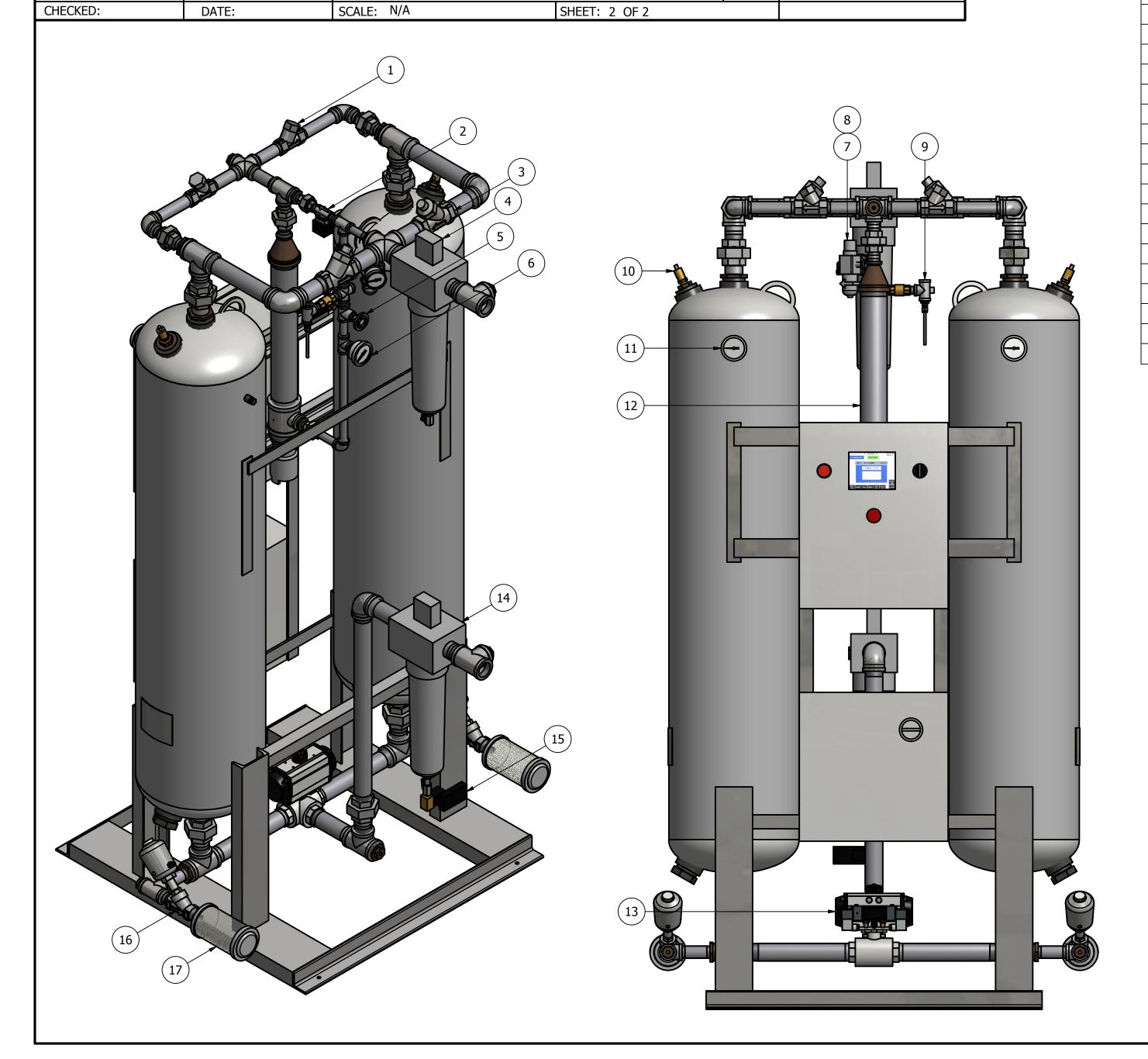
TOLERANCES UNLESS OTHERWISE SPECIFIED:

FRACTIONS =  $\pm$  1/4 "
ANGLES =  $\pm$  3°

INCHES =  $\pm$  1/2 " FINISH = 250 THE SPECIFICATIONS AND DRAWINGS DISCLOSED HEREIN ARE THE SOLE PROPERTY OF ALTEC AIR, AND SHALL NOT BE COPIED OR USED AS THE BASIS FOR SALE OR MANUFACTURE WITHOUT EXPRESS WRITTEN PERMISSION.

		REVISION LOG		
REV.	ECO.	DESCRIPTION	DATE	APPROVED
С	1093	INCREASED CENTER TO CENTER LENGTH	2/8/2021	WS

PARTS LIST					
ITEM	QTY	DESCRIPTION			
1	2	CHECK VALVE, PURGE			
2	1	SOLENOID VALVE, REPRESS			
3	2	CHECK VALVE, OUTLET			
4	1	PARTICULATE AFTER-FILTER			
5	1	GATE VALVE, PURGE			
6	1	PRESSURE GAUGE, PURGE			
7	1	PRESSURE REGULATOR, CONTROL			
8	1	PRESSURE GAUGE, CONTROL			
9	1	DEW POINT MONITOR (OPTIONAL)			
10	2	RELIEF VALVE, TANK			
11	2	PRESSURE GAUGE, TANK			
12	1	3 KW HEATER			
13	1	3-WAY BALL VALVE, INLET			
14	1	COALESCER PRE-FILTER			
15	1	TIMED DRAIN			
16	2	ANGLE BODY VALVE, EXHAUST			
17	2	MUFFLER, EXHAUST			
18	420 LBS	DESICCANT			



PRELIMINARY